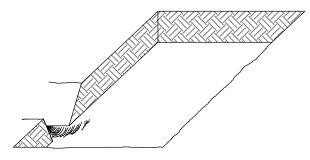
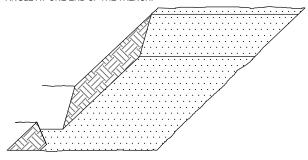
1. LOCATE A HEELING-IN SITE IN A SHADY, WELL PROTECTED AREA.

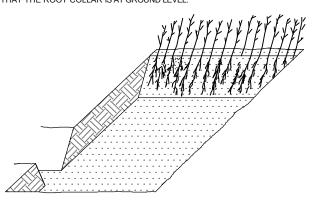
2. EXCAVATED A FLAT BOTTOM TRENCH 12" DEEP AND PROVIDE DRAINAGE.



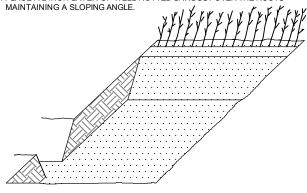
3. BACKFILL THE TRENCH WITH 2 INCHES OF WELL ROTTED SAWDUST. PLACE A 2 INCH LAYER OF WELL ROTTED SAWDUST AT A SLOPING ANGLE AT ONE END OF THE TRENCH.



4. PLACE A SINGLE LAYER OF PLANTS AGAINST THE SLOPING END SO THAT THE ROOT COLLAR IS AT GROUND LEVEL.



5. PLACE A 2 INCH LAYER OF WELL ROTTED SAWDUST OVER THE ROOTS



HEELING IN

REPEAT LAYERS OF PLANTS AND SAWDUST AS NECESSARY AND WATER THOROUGHLY.

THIS FIGURE IS ONLY MEANT TO DEFINE THE MINIMUM INFORMATION REQUIRED BY THE CITY OF CHARLOTTE TO BE INCLUDED IN A DETAIL FOR THIS TYPE OF TECHNIQUE.

THIS FIGURE IS NOT MEANT TO REPRESENT A STANDARD DESIGN METHOD FOR THIS TYPE OF TECHNIQUE AND SHALL NOT BE USED AS SUCH.

NOT TO SCALE



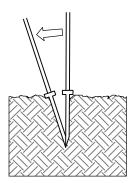
CHARLOTTE-MECKLENBURG STORM WATER SERVICES GENERIC DETAIL REQUIREMENTS BARE ROOT PLANTS AND PLUGS TYPICAL PLANTING METHODOLOGY

DRAFT - NOT TO BE USED FOR CONSTRUCTION

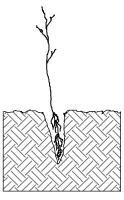
SHEET NUMBER

1 OF 2

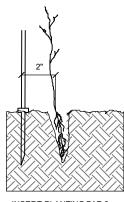
REV. DATE REV. #



INSERT PLANTING BAR 12" INTO
 THE GROUND AS SHOWN AND
 PULL HANDLE TOWARD PLANTER.



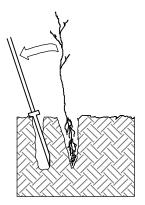
REMOVE PLANTING BAR AND PLACE SEEDING AT CORRECT DEPTH.



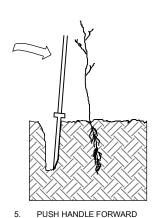
INSERT PLANTING BAR 2 INCHES TOWARD PLANTER FROM SEEDING.

NOTES:

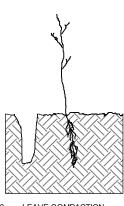
- DURING PLANTING, SEEDLINGS SHALL BE KEPT IN A
 MOIST CANVAS BAG OR SIMILAR CONTAINER TO
 PREVENT THE ROOT SYSTEMS FROM DRYING.
- PLANTING BAR SHALL HAVE A BLADE WITH A TRIANGULAR CROSS SECTION, AND SHALL BE 12 INCHES LONG, 4 INCHES WIDE AND 1 INCH THICK AT CENTER.
- ALL SEEDLINGS SHALL BE ROOT PRUNED, IF NECESSARY, SO THAT NO ROOTS EXTEND MORE THAN 10 INCHES BELOW THE ROOT COLLAR.



 PULL HANDLE OF BAR TOWARD PLANTER, FIRMING SOIL AT BOTTOM.



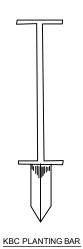
FIRMING SOIL AT TOP



 LEAVE COMPACTION HOLE OPEN WATER THOROUGHLY.



PLANTING BAG



DIBBLE PLANTING METHOD USING THE KBC PLANTING BAR

THIS FIGURE IS ONLY MEANT TO DEFINE THE MINIMUM INFORMATION REQUIRED BY THE CITY OF CHARLOTTE TO BE INCLUDED IN A DETAIL FOR THIS TYPE OF TECHNIQUE.

THIS FIGURE IS NOT MEANT TO REPRESENT A STANDARD DESIGN METHOD FOR THIS TYPE OF TECHNIQUE AND SHALL NOT BE USED AS SUCH.

NOT TO SCALE



CHARLOTTE-MECKLENBURG STORM WATER SERVICES GENERIC DETAIL REQUIREMENTS

BARE ROOT PLANTS AND PLUGS TYPICAL PLANTING METHODOLOGY

DRAFT - NOT TO BE USED FOR CONSTRUCTION

SHEET NUMBER
2 OF 2

REV. DATE REV.#